





# FY2024/1Q Results

July 30, 2024 NS Solutions Corporation

# 1. FY2024/1Q Highlights

**¥** in billions

	FY2023/1Q	FY2024/1Q	Difference		
				YoY rate	
Revenue	68.8	76.8	+8.1	12%	
Gross Profit	16.1	18.7	+2.6	16%	
<gross margin="" profit=""></gross>	<23.4%>	<24.4%>	<+0.9%>		
SG&A	9.6	10.0	+0.4	4%	
Others	0.0	0.1	+0.0		
Operating Profit	6.6	8.8	+2.2	34%	
<operating margin="" profit=""></operating>	<9.6%>	<11.5%>	<+1.9%>		
Profit before tax	6.9	9.0	+2.1	31%	
Profit attributable to owners of parent	4.0	5.4	+1.4	34%	

# 2. FY 2024/1Q Sales by Segment / Customer Industry

	А	В	B-A	С	C-B ¥ in billio	
	FY2023/1Q	FY2023/1Q		FY2024/1Q	Change	
		After Reclassifications			YoY	,
Business Solutions	45.5	44.6	-0.9	49.5	11% + <b>4</b>	.9
Manufacturing, Nippon Steel Group	22.5	21.6	-0.9	22.4	+0	0.8
Retail and Service, Digital Platformer	14.4	14.4		14.6	+0	0.2
Financial Service	8.7	8.7		12.5	+3	3.9
Consulting & Digital Service	14.3	15.2	+0.9	16.8	10% + <b>1</b>	.6
Government, Educational and Research Institutions	3.7	3.7		3.9	+0	0.1
IT Infrastructure Services	10.6	11.5	+0.9	12.9	+1	1.4
Subsidiaries	9.0	9.0		10.5	18% + <b>1</b>	.6
Total	68.8	68.8		76.8	12% +8	.1
<fyi> Revenue to Nippon Steel</fyi>	15.3	15.3		15.3	+0	0.0

\* Some areas have been reclassified from "Manufacturing, Nippon Steel Group" to "Consulting & Digital Service", and comparisons for the prior period are presented with figures after reclassification.

### **3.** Business Solutions Segment

**¥** in billions



Quarterly Sales Trends

	FY2023/1Q	FY2024/1Q	Change	
	After Reclassifications			YoY
Business Solutions	44.6	49.5	+11%	+4.9
Manufacturing, Nippon Steel Group	21.6	22.4		+0.8
Retail and Service, Digital Platformer	14.4	14.6		+0.2
Financial Service	8.7	12.5		+3.9

### Strong start, mainly in the Financial Service

• Sales to NSC are stable at a high level due to IT investment in new facilities and DX measures, etc.

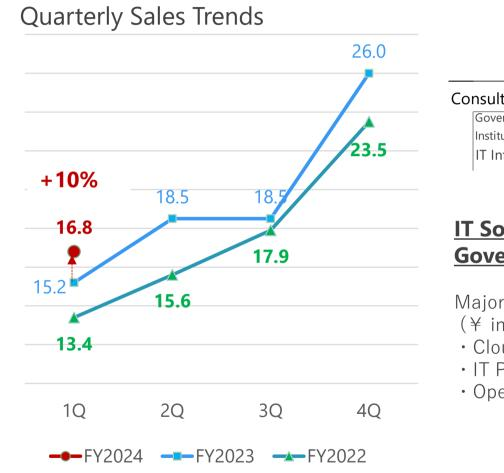
• Strong sales in Electrical machinery and precision equipment sector and Transportation sector.

- Almost flat YoY for Retail and Service, and Digital Platformers Seg.
- Oracle-related sales to financial institutions continue to be strong.



### 4. Consulting & Digital Service Segment

**¥** in billions



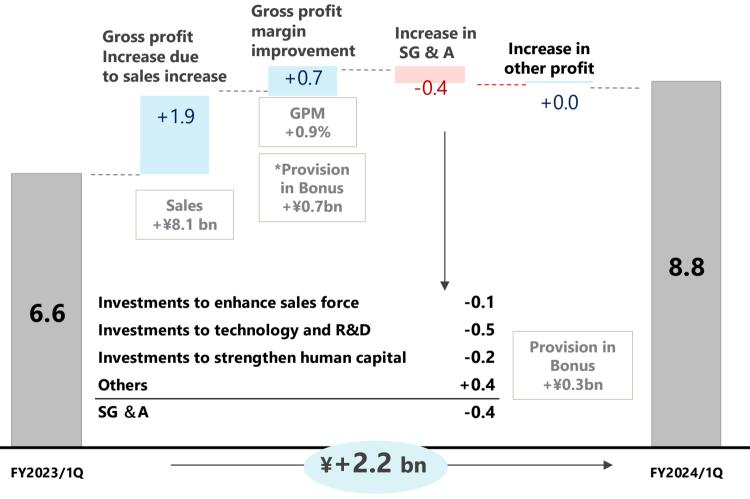
	FY2023/1Q	FY2024/1Q	Change
	After Reclassifications		YoY
Consulting & Digital Service	15.2	16.8	10% + <b>1.6</b>
Government, Educational and Research Institutions	3.7	3.9	+0.1
IT Infrastructure Services	11.5	12.9	+1.4

#### IT Sourcing demand continues to expand Government sourcing demand Also steady

Major Factors of Sales Increase/Decrease in IT Infrastructure (¥ in billions)

- Cloud Solutions (+0.6)
- IT Product Sales (+0.3)
- Operation Services (+0.2)

### 5. Consolidated Operating Profit Breakdown

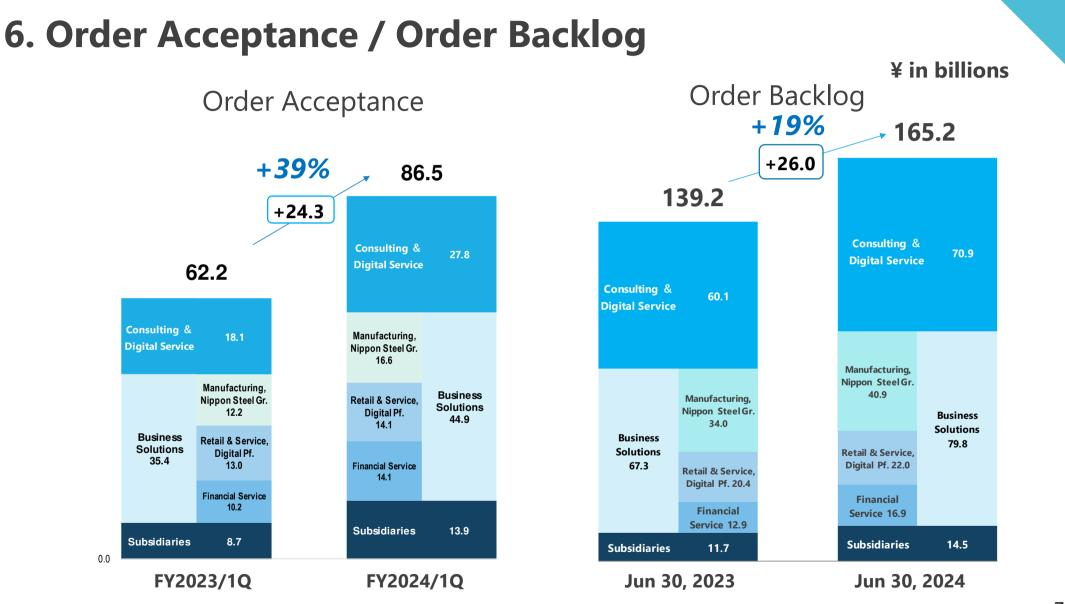


NSSOL has revised the salary system, reallocating funds from the bonus portion to the salary portion.

As a result, the difference in bonus reserves was larger than expected. This impact will no longer be present from the second quarter onward.

Copyright ©2024 NS Solutions Corporation. All Rights Reserved.

¥ in billions



Copyright ©2024 NS Solutions Corporation. All Rights Reserved.

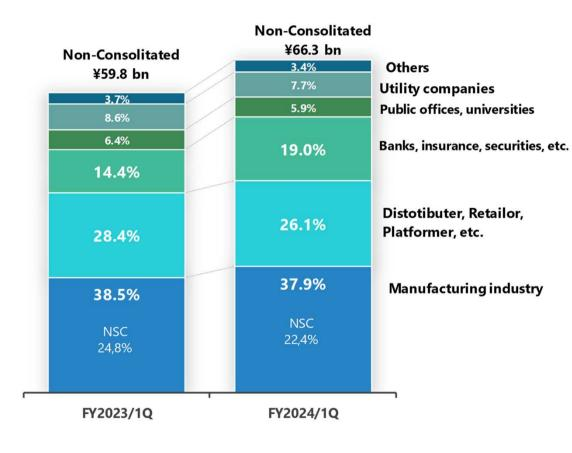
7

# 7. Outlook for FY 2024

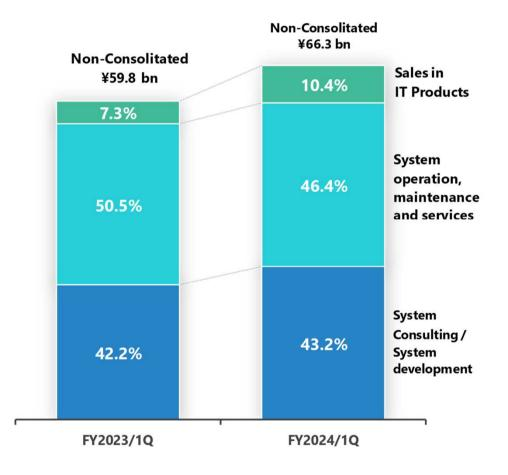
**¥** in billions

	FY2	023	23 FY2024 Forecast		FY2024 Forecast YoY		oY	vs. Previous Forecast	
	H1	Full Year	H1	Full Year	H1	Full Year	H1	Full Year	
Revenue	144.8	310.6	153.0	330.0	+8.2	+19.4	-	-	
Gross Profit	33.4	71.8	36.0	77.5	+2.6	+5.7	+0.5	+0.5	
<gross margin="" profit=""></gross>	<23.1%>	<23.1%>	<23.5%>	<23.5%>	<+0.5%>	<+0.4%>			
SG&A	18.7	36.6	20.0	40.5	+1.3	+3.9	-0.5	-0.5	
Others	-0.1	-0.2	0.0	0.0	+0.1	+0.2	-	-	
Operating Profit	14.6	35.0	16.0	37.0	+1.4	+2.0	+1.0	+1.0	
<operating margin="" profit=""></operating>	<10.1%>	<11.3%>	<10.5%>	<11.2%>	<+0.3%>	<-0.1%>			
Profit before tax	15.0	35.4	16.2	37.5	+1.2	+2.1	+1.0	+1.0	
Profit attributable to owners of parent	9.5	24.2	10.5	25.2	+1.0	+1.0	+0.7	+0.7	

### (FYI) Sales by Customer Industry



### Sales Composition by Product/Service





Dream our future Unleash the possibilities of society, With technology and passion

https://www.nssol.nipponsteel.com/en/

This document includes statements of forward-looking descriptions regarding the intent, belief or current expectations of NS Solutions Corporation (the "Company") or its officers in terms of its operation and financial condition. Accordingly, such statements contain risks and uncertainties since they are neither historical facts nor guarantees of future performance. Actual results may be varied and influenced by various factors. The Company does not undertake to revise such forward-looking descriptions to reflect those factors. NS Solutions, NSSOL, NS logos are either registered trademarks or trademarks of NS Solutions Corporation. All other company and product names in this material are either registered trademarks or trademarks of their respective owners. Unless otherwise noted, all financial figures are on consolidated basis.